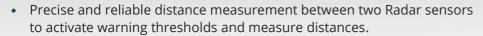
DATA SHEET **KY-LOC 1D.01.01**





- Maintenance-free indoor and outdoor operation.
- RF based, no interference with WiFi and mobile communication networks.



COLLISION AVOIDANCE ASSISTANCE SENSOR

| TECHNICAL DATA: KY-LOC 1D.01.01 | |
|--|--|
| Anti-collision detection range ¹⁾ ; | 2m ≤ x ≤ 500 m |
| Distance measurement range | 2m ≤ x ≤ 40 m |
| Repeat accuracy of measurement ¹⁾ | typ. ± 15 mm |
| Absolute distance accuracy ¹⁾ | typ. ± 50 mm |
| Opening Angle horizontal/vertical | ± 7° |
| Update rate | up to 20 Hz (single side data connection) |
| User data transfer parallel to measurement | up to 1 kbit/s |
| Protection | IP 66, IP66k and IP68 (cntd. plugs, 24h@1m) |
| Operating temperature | -30 +75 °C; -22 167 F |
| Weight, dimensions LxWxD | 1060 g; 138x138x43mm (without support bracket) |
| Voltage, power consumption (M12, 5 pin, male, A-coded) | 9 36 V DC or PoE (802.3af), 5 W |
| Frequency band | 61 GHz (ISM band) |
| Interface (M12, 8 pin, female, X-coded) | Ethernet (100Base-Tx), PoE (802.3af), RS485 |
| Radio compliance | FCC, IC |

¹⁾ Values may vary with radio regulations applicable

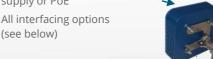
KY-LOC 1D.01.01- Quick Facts

- Cost effective collision warning devices for any type of moving equipment (e.g., cranes, transfer cars).
- To be used as assistance system, not as single safety device if personal injuries could be possible.
- No precise horizontal or vertical alignment required.
- Parallel wireless user data trans-mission without the use of WiFi.
- Highly reliable under adverse weather conditions, dust, and dirt.
- User-defined preset distance warnings.
- No interference with WiFl or 5G.
- Multiple KY-LOC pairs can operate in parallel using different channel settings.
- Easy to install, mounting bracket included.
- Maintenance-free.




DATA SHEET **KY-LOC 1D.01.01**





Mechanical Interface

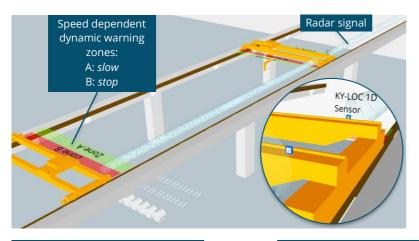


Electrical Interface

- Data interface: Ethernet
- Power: separate power supply or PoE

Output signal module
 KY-XTRA B.10.01 with digital
 output signals based on defined
 distance warning thresholds

APPLICATION EXAMPLES







CRANES

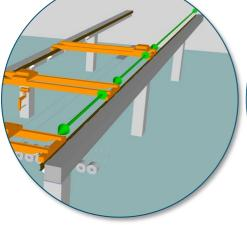
- Collision avoidance
- No-go zones
- X-Y-Z axis motion control

FREE RANGING OBJECTS

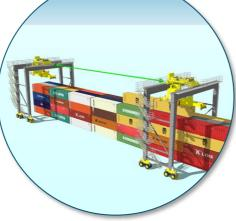
- Rubber tyre gantries
- Not depending on straight alignment of relative mounting positions

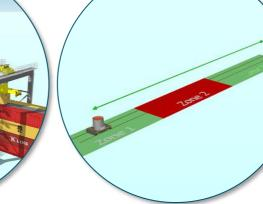
MACHINE ZONE CONTROL

- Any moving machine
- Control zone entry/exit
- Multiple machines/zones









© Kymati GmbH - Modifications and errors excepted

